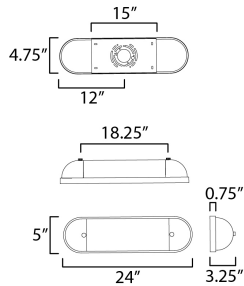




PRODUCT DESCRIPTION

A convex curved glass is encapsulated at both ends to create an overall oval form. Available in a bold two-tone Black and Aged Brass finish or Polished Chrome, these wall sconces add sophistication to hallways and above bath vanities. The integrated LED technology within the glass features an easily accessible, yet discreet color selectable switch for 5 color temperatures from a warm 2700k to neutrals 3000-3500-4000K and a daylight white 5000k.



**MEASUREMENTS**  
HANGING WEIGHT :  
**LAMPING**  
BULB :  
DIMMABLE :

FINISHES OPTION

-  Black / Natural Aged Brass (BKNAB)
-  Polished Chrome (PC)

**GLASS**  
Satin White SW

**RATINGS**  
Damp Location  


**ADDITIONAL**  
BEAM SPREAD:  
SLOPE:  
FLUORESCENT WATTS:  
INCANDESCENT WATTS:  
OPERATING TEMPERATURE:  
-20°C (-4°F), 40°C (104°F)

Always consult a qualified electrician before installing any lighting product.

STUDIO•M

**Modifications or Customizations:** Please email [contract@studiomlighting.com](mailto:contract@studiomlighting.com)  
**Sample Request:** Please email [order@studiomlighting.com](mailto:order@studiomlighting.com) with subject line "Sample Order\_ [Project Name] / [Specifier/Designer]"  
All samples are subject to Studio M approval and must show proof of project and/or explanation.

Job Name:	Job Type:
Quantity:	Comments